


# Gitlab Webhook

1. Navigate to your Gitlab repo.


2. On left sidebar click on Settings > Webhooks.

 image.png and or type unknown


3. In the URL add "https://<enterprise-dns>/api/application/client/git/events/add".

 image.png and or type unknown

4. Go to Trigger section and select "Push events", "Merge Request Events" and "Release Events"

 image.png and or type unknown

5. Click "Add webhook".

 image.png and or type unknown

---

Revision #4

Created 11 April 2023 08:31:29 by Divyesh

Updated 11 April 2023 09:17:07 by Ashutosh Kapoor